

Approved by Government of Tamilnadu & TNNMC, Approved by Indian Nursing Council, New Delhi Affilitated to The Tamilnadu Dr. M.G.R Medical University, Chennai

Sankari- Tiruchengode Main Road, Pullipalayam, Morur (Po), Sankari(Tk), Salem (dt), Tamilnadu, Pin- 637304

E-mail: principalsrishanmughacon@gmail.com | info@shanmughanursing.edu.in

www.shanmughanursing.edu.in | Phone : 04283 262925, 261899, 262922



2.3.2 Institution facilitates the use of Clinical Skills Laboratory / Simulation Based Learning

The Institution:

- 1. Has Basic Clinical Skills / Simulation Training Models and Trainers for skills in the relevant disciplines.
- 2. Has advanced simulators for simulation-based training
- 3. Has structured programs for training and assessment of students in Clinical Skills Lab / Simulation based learning.
- 4. Conducts training programs for the faculty in the use of clinical skills lab and simulation methods of teaching-learning



Approved by Government of Tamilnadu & TNNMC.Approved by Indian Nursing Council, New Delhi Affilitated to The Tamilnadu Dr. M.G.R Medical University, Chennai

Sankari- Tiruchengode Main Road, Pullipalayam, Morur (Po), Sankari(Tk), Salem (dt), Tamilnadu, Pin- 637304

E-mail: principalsrishanmughacon@gmail.com | info@shanmughanursing.edu.in

www.shanmughanursing.edu.in | Phone : 04283 262925, 261899, 262922



2.3.2 Institution facilitates the use of Clinical Skills Laboratory / Simulation Based Learning

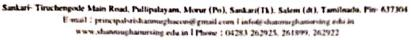
Structured programs for training and assessment of students in Clinical Skills Lab / Simulation based learning.



Cons

SRI SHANMUGHA COLLEGE OF NURSING FOR WOMEN

Approved by Government of Tamilnadu & TNNMC Approved by Indian Nursing Council, New Defini Affiliated to The Tamilnadu Dr. M.G.R. Medical University, Chennoi





List of Training Programs

Date	Topic	Department	Students Count
	201	18 - 2019	
07/12/2018	Health Assessment	Nursing foundation	16
08/03/2019	OSCE/OSPE	Nursing foundation	11
	201	19 - 2020	
13/11/2019	CPR	MSN	11
04/11/2019	Health Assessment	FON	59
23/12/2019	Wound Care	FON/MSN	70
10/2/2024	Suture	MSN	11
24/02/2020	OSCE/OSPE	FON	59
25/02/2020	OSCE/OSPE	MSN	11
	202	0-2021	
	Co	OVID	
	202	21 - 2022	
16/03/2021	Health assessment	FON	60
18/02/2021	Facility Based Newborn Care	CHN	59
20/03/2021	CPR	MSN	59
01/04/2021	First aid	FON	60
26/04/2021- 30/04/2021	OSCE/OSPE	FON/CHN/MHN/MSN/OBG	125
04/01/2022	Mechanism of labour	OBG	7
12/01/2022	Suture	MSN	59
25/01/2022	IV Infusion	FON	60
02/02/2022	Wound care	FON	60
	20	22 - 2023	1
15/11/2022	Health assessment	FON	60
17/11/2022	Newborn Assessment	0BG	59
04/12/2022	CPR	MSN	56
06/01/2023	Suture	MSN	56
10/01/2023	IV Infusion	FON	60



23/01/2023	Wound care	MSN	56
5/6/2023	First aid	FON	60
4/7/2023	OSCE/OSPE	FON/CHN/MHN/MSN/OBG	221
7/7/2023	Mechanism of labour	OBG	52

--- SHEELAVATHI N.PHO

PRINCIPAL

SRISHANMUGHACOLLEGEOF Nursing for Women

PULLIPALAYAM MORURPO 637 304

SANKAGIRI TK) SALEM DT IN



Appeared by Concernsent of Lamburta & PSPAR Appeared by Indian Survey Council, Surv. Hellis Affiliamen to The Lamburds II. M.C.R. Moderal University, Chemical



Sankari: Tiruchengode Main Resal, Pullipalayam, Morut (Po), Sankari (1k), Salem (di), Tamilnada, Fire 637364 E-mail (principal-ordinosumpha-ordinared rom 1 and data and application of the in-terior aboremaphamening who in 1 Phone : 04343-2629123, 261899, 262923


Procedure	First Aid Management
Participants	III B.sc (N) & I B.sc (N) Students
Venue	Fundamental of Nursing including Advanced skill Laboratory
Topic	Cardio pulmonary resuscitation, Fracture First Aid Management Heimlich maneuver -Adult
Faculty	Dr.Sheelavthi.N, Mr.Akilamuthan K. V Mrs.Revathi I
Significance	*Cardiopulmonary resuscitation (CPR) is a lifesaving technique that's useful in many emergencies in which someone's breathing or heartbeat has stopped *To avoid making the injury worse, don't move the person ,Stop any bleeding, Keep the injured area from moving, Apply ice packs to limit swelling and help relieve pain, Treat for shock *The abdominal thrust maneuver, also known as the Heimlich
0.1	maneuver, is used to treat upper airway obstructions caused by foreign bodies. At end of demonstration the students will able to do first and
Outcome	immediate assistance given to any person with either a minor or serious illness or injury, with care provided to preserve life

Prof. SHEELAVATHIN, PAN & PRINCIPAL SRISHAMMUGHACOLLEGEOF NURSINGFORWOMEN U PA AYAM MORUR PO 63-384

N TO MEIAP NE 1818.



Approved by Government of Tamilinadu & TNNMC Approved by Indian Nursing Council, Nico Della Attitured to The Tamilinadu Dr. M.G.B. Medical University. Chemnal

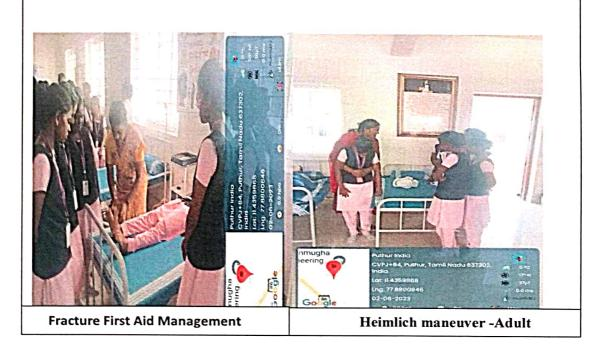




Fundamental of Nursing including Advanced skill Laboratory



Cardio Pulmonary Resuscitation



Prof.SHEEL A AYAM MORUR PO. 637 304



Approved by Characterizet of Emilionia & Espekie Appearant by Bohan Spring Connect, food Eaths Affiliated to The Emilionia De Mail & Market Linearing, Character

engende Mater Resul. Politipalus um. Aburur (Pri). Sundarel (Ik), Saform (dr). Tamitimule, Pin-AFF994 Ermadi : prim ipud relefommonylase verili percul resul. Lanti-de di anomaphismorisise edit lin qu'ecur chiammaghatorrising edit in l'Elman. 1885/81 265/815. 3418/92. 3418/92.



Procedure	Assessment & First aid management
Participants	III B.sc (N),IV B.sc (N) & I B.sc (N) Students
Venue	Pediatric lab
Topic	Pre School Assessment New Born Assessment Heimlich maneuver -Adult
Faculty	Mrs.Divya K
Significance	To be meeting developmental, intellectual, and emotional milestones attainment, and identify if intervention is needed Apgar scoring the baby is checked at one minute and five minutes after birth for heart and respiratory rates, muscle tone, reflexes, and color. Each area can have a score of zero, one, or two, with 10 points as the maximum. A total score of 10 means a baby is in the best possible condition The abdominal thrust maneuver, also known as the Heimlich maneuver, is used to treat upper airway obstructions caused by foreign bodies Place your baby face down on your forearm and grip their jaw with your hand. Rest your arm on your leg. With the heel of your other hand, give the child five forceful and rapid blows between his/her shoulder blades. Give 5 chest thrusts
Outcome	At end of demonstration the students will able to do first and immediate assistance given to baby with either a minor foreign bodies, with care provided to preserve life, and identify if intervention is needed for delayed development of millstone development

SHEELAVATHIN, Ph. PRINCIPAL

SRISHANMUGHACOLLEGEOF NURSING FOR WOMEN. PUI PALAYAM MORUR P.O. 637 304 SANKAGIRI'TK) SALEM DT' IN.





Pediatric lab



Pre School Assessment



New Born Assessment



Heimlich maneuver -pediatrics

" SHEELAVAT

PRINCIPAL

SRISHAMMUGHACOLLEGEOF NURSING FOR WOMEN.

TI POL GYAM MORUR P.O. 637 304

TK' SALEM DT 7 N.



hyperwed by Dimeronand of Vandendra B. Ystashle' Japproved by Indian Investig Connect. New Earths hillianist to The Londonska In. India I Mandred Conservey, Cheeses Suchart Timehongoda Main Bond. Paltipulayon, Monus (Par), Sunbart Th), Subart (dd), Turninaha, Pin-687 Ind E-mail: principles/solvenerophicscody.grant.com 1 intelligablearanghomasing solvins minor discominghomasing adu in 1 Photo: 148284 565925, 26:5972, 26:5973



Procedure	Assessment
Participants	III B.sc (N),IV B.sc (N)
Venue	Obstetrics & Gynecology Lab
Topic	Immediate New Born Care Landmarks of fetal skull and pelvis
Faculty	Mrs.Revathi I
Significance	Immediate New Born Care immediate newborn assessments include weight, length, and medicines. Even the first bath is done right in room. As quickly as possible, a new baby is placed in your arms. Often, the baby is placed skin-to-skin on your chest right after birth The process of childbirth involves the passage of the fetal head through the mother's birth canal. The skull bones, specifically
	designed to protect the brain, play a crucial role during this journey. The smallest diameter of the fetal skull needs to align with the largest diameter of the mother's bony pelvis for the delivery to progress smoothly. This alignment ensures that the baby can pass through the birth canal without excessive pressure on the delicate brain and surrounding structures
Outcome	At end of a session the students will be able to do immediate care newborn and landmarks alignment ensures the delivery of fetus

PRINCIPAL
SRI SHANMUGHACOLLEGEOF
NURSING FOR WOMEN

PULLIPALAYAM MORURPO. 637 304 SANKACIRI TK) SALEM DT 7 N



thengode Main Road, Pullipalayam, Morur (Po), Sankari(Tk), Salem (dt), Tamilnadu, Pin- 637304 R-anait (principal reshamminghamming mort even 1 infratio-homomyhumming solu in weye-shamminghamming edu in 1 Phore 1 04283 262925, 261 pag. 262922



Obstetrics & Gynecology Lab



Immediate New Born Care



Demonstrate Fetal Skull and Landmarks of Pelvis

SRISHARMUGHACOLLEGEOF NURSING FOR WOMEN. PUI IPALAYAM MORUR P.O. 637 304 SANKAGIRI'TK) SALEM DT) T.N.